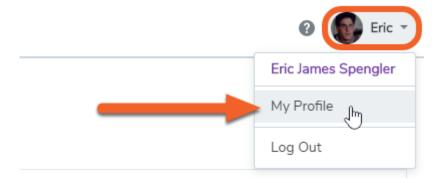
# Set up a secret question and answer

A secret question and answer allows you to reset your password anytime, which is super handy if you ever lose or forget it. To set up your secret question and answer, head on over to your **Profile** page in TimeForge.

## Navigate to your personal profile

While logged in, click on your name in the upper right corner of the screen, then select My Profile.

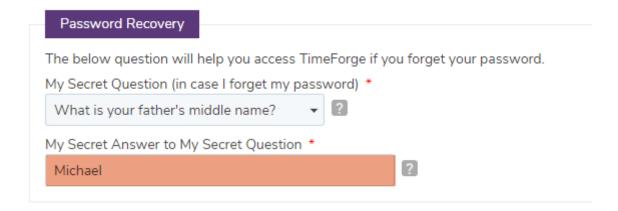


## **Under Password Recovery, select a secret question**

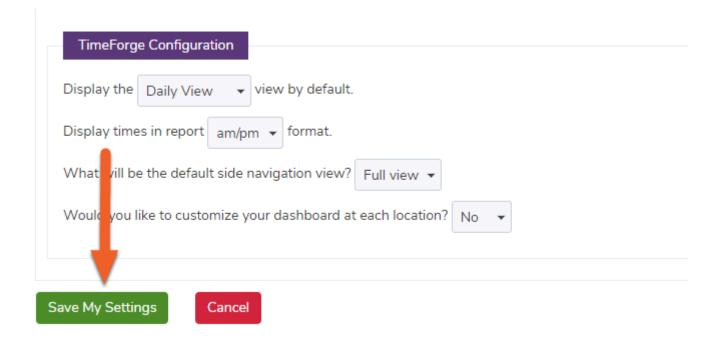
#### My Profile Recommend TimeForge to a friend or Access TimeForge on Facebook ICal / RSS My Scheduled Reports My Picture My Last Name \* My First Name \* My Middle Name ? Eric ? James Spengler egon@nmginc.com My Cell Number 555-555-55 ? Test Text Do you want your username to be your email address? No → 2 TimeForge Id: 89896890 📳 My Username \* ? ericspengler Change my password Password Recovery The below question will help you access TimeForge if you forget your password. My Secret Question (in case I forget my password) \* My Secret Answer to My Secret Question \* ?

### **Enter your secret answer**

Secret answers are **case sensitive**. If you ever need to use it, you'll have to enter it <u>exactly</u> as you type it here.



# Click the save button to save your new secret question and answer



The system will inform you if your settings are saved successfully.